

High Pressure Equipment 5 - Specialty Valves



Petrometalic SA 32, rue de l'Ermitage 78000 VERSAILLES www.petrometalic.com packers@petrometalic.com

TABLE OF CONTENTS

General Information								
Specia	alty Valves	7						
	Ball Valves	8						
	Hastelloy Valves							
	High Temperature Valves							
	Metering Valves	13						
	Relief Valves	14						
	Male Bottom Connection Valves	15						
	Block & Bleed Valves	16						
	Subsea Ball Valves	18						



PETROMETALIC Siège social 32 rue de l'Ermitage

78000 Versailles Cedex Tél: 33 (0)1 39 23 96 70 Fax: 33 (0)1 39 23 96 71 PDG: M. Philippe Mazurel direction@petrometalic.com



PETROMETALIC Cambrai

11 rue de Ecluses de Selles BP 287 59400 Cambrai cedex Tél: 33 (0) 3 27 72 06 60 Fax: 33 (0) 3 27 72 06 61 DAF: Geneviève Leroy daf@petrometalic.com

CONTACTS:

Mme Elisabeth BONNEVILLE Commercial France / Export Tél. +33 3 27 72 06 24 Fax +33 3 27 72 06 31 packers@petrometalic.com

Mr Didier RENUT Responsable Commercial Tél. +33 3 27 72 06 20 Fax +33 3 27 72 06 31 packers@petrometalic.com



DÉPARTEMENT ACTIVITÉS SPÉCIFIQUES, TP ET INDUSTRIE



OBTURATEURS BIMBAR / PACKERS

Petrometalic développe et exporte dans le monde entier depuis 1975 le tuyau dilatable BIMBAR, d'abord pour l'abattage hydraulique du charbon, ensuite pour la consolidation des sols et les applications géotechniques.

plus d'information sur les obturateurs sur Petrometalic.com





Pompe HP Le Touquet - 210 à 2100 bar

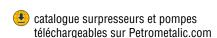
POMPES ET SURPRESSEURS

Surpresseurs nus ou équipés en centrale jusqu'à 3000 bars.

- ▶ Types
 - · surpresseurs hydropneumatiques
 - · surpresseurs à gaz
 - surpresseurs d'injection ciment ou résine
 - surpresseurs de chantier
 - · pompes manuelles


Domaines

- TP
- offshore
- industrie
- géotechnologie









RACCORDS ET TUBES TRÈS HAUTE PRESSION

Une gamme HP et THP couvrant tous les composants consultables et téléchargeables dans nos catalogues.

🚇 catalogues THP téléchargeables sur Petrometalic.com

SERVICE COMMERCIAL

email: packers@petrometalic.com tel.: +33 3 27 72 06 24 (Cambrai)

tel.: +33 3 27 72 06 20 (Cambrai)

NOS ENGAGEMENTS

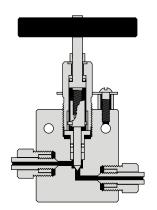
- un stock de 1.1M€
 - 50 ans d'expérience
- ✓ conseil de qualité



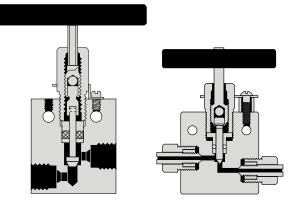
Valve Design

General

- Valve bodies through 100,000 psi are high tensile Type 316 stainless steel, 150,000 psi valve bodies are 17-4 PH stainless steel.
- Stem assemblies have non-rotating tips to prevent galling with valve seats.
- Packing is located below the stem threads to prevent contact with media (liquid or gas).
- Packing glands are equipped with locking devices or lock nuts.
- Six valve patterns (see chart on page 1.3).
- Tubing connections are: $\frac{1}{16}$, $\frac{1}{6}$, $\frac{1}{6}$, $\frac{1}{6}$, $\frac{3}{6}$, $\frac{9}{16}$, $\frac{3}{6}$, and 1". Pipe connections include: $\frac{1}{6}$, $\frac{1}{6}$, $\frac{1}{6}$, $\frac{3}{6}$, $\frac{1}{6}$, and 1" NPT.
- Remote control air operators are available for most valves.



Positive Guide Stem



Pinned Stem Rolled Style Stem

Positive Guide Stem: High Pressure Equipment Company's patented "Positive Guide" stem assembly virtually eliminates lower stem rotation — one of the most common causes of premature stem failure. The lower section stem is manufactured from hardened 17-4 PH stainless steel for exceptional wear and corrosion resistance and can be easily serviced with no special tooling required. The one-piece upper section stem eliminates the need for continual adjustment and minimizes "loose handle" backlash.

The Positive Guide Stem is standard for all AF4, AF6, HF4, HF6, and HF9 valves, and 60,000 psi HF2 valves.

Rolled Style Stem: This simple two-piece design is also non-rotating and is ideal for smaller valves and for valves made from exotic materials. The standard lower section stem is manufactured from hardened 17-4 PH stainless steel. It is affixed to a one-piece upper stem requiring no periodic adjustment. The two stem components are free to rotate independently of each other, thereby minimizing rotation of the lower stem against the valve seat.

The Rolled Style Stem is standard for all AF1, AF2, NFA, NFB, LF4, LF6 valves, 30,000 psi HF2, XF4, and XF6 valves, as well as most valves requiring stems made from exotic materials. It is optional for any valve normally supplied with a Positive Guide Stem.

Pinned Stem Design: This variation on the Rolled Style Stem is a three-piece design in which the lower stem is pinned into a freely-rotating stem guide. It has all of the advantages of the rolled style stem, with the additional benefit of a replaceable lower section stem.

The Pinned Stem Design is standard for all NFC, NFD, NFF, NFH, LF9, LF12, LF16, and HF16 valves.





Quick Selector Guide to Standard Valves













Taper Seal Valves

Medium Pressure Valves

High Pressure Valves

Ultra High Pressure Valves

	Tubing O.D.	g Size I.D.	Two Way Straight	Two Way Angle	Three Way Two Press	Three Way One Press	Three Way Two Stem	Replaceable Seat
10,000 psi	1/4"	1/8"	10-11AF4	10-12AF4	10-13AF4	10-14AF4	10-15AF4	NA
10,000 psi	3/8"	1/4"	10-11AF6	10-12AF6	10-13AF6	10-14AF6	10-15AF6	NA
15,000 psi	1/16"	.030"	15-11AF1	15-12AF1	15-13AF1	15-14AF1	15-15AF1	NA
15,000 psi	1/8"	1/16"	15-11AF2	15-12AF2	15-13AF2	15-14AF2	15-15AF2	NA
	1/4"	7/ ₆₄ "	20-11LF4	20-12LF4	20-13LF4	20-14LF4	20-15LF4	20-12LF4R
	3/8"	13/64"	20-11LF6	20-12LF6	20-13LF6	20-14LF6	20-15LF6	20-12LF6R
20,000 psi	9/16"	5/16"	20-11LF9	20-12LF9	20-13LF9	20-14LF9	20-15LF9	20-12LF9R
	3/4"	33/64"	20-11LF12	20-12LF12	20-13LF12	20-14LF12	20-15LF12	20-12LF12R
	1"	11/16"	20-11LF16	20-12LF16	20-13LF16	20-14LF16	20-15LF16	20-12LF16R
	1/8"	.040"	30-11HF2	30-12HF2	30-13HF2	30-14HF2	30-15HF2	30-12HF2R
	1/4"	.083"	30-11HF4	30-12HF4	30-13HF4	30-14HF4	30-15HF4	30-12HF4R
30,000 psi	3/8"	1/8"	30-11HF6	30-12HF6	30-13HF6	30-14HF6	30-15HF6	30-12HF6R
	9/16"	3/16"	30-11HF9	30-12HF9	30-13HF9	30-14HF9	30-15HF9	30-12HF9R
	1"	.437"	30-11HF16	30-12HF16	30-13HF16	30-14HF16	30-15HF16	30-12HF16R
	1/8"	.020"	60-11HF2	60-12HF2	60-13HF2	60-14HF2	60-15HF2	60-12HF2R
60,000 psi	1/4"	1/16"	60-11HF4	60-12HF4	60-13HF4	60-14HF4	60-15HF4	60-12HF4R
60,000 psi	3/8"	1/8"	60-11HF6	60-12HF6	60-13HF6	60-14HF6	60-15HF6	60-12HF6R
	9/16"	3/16"	60-11HF9	60-12HF9	60-13HF9	60-14HF9	60-15HF9	60-12HF9R
100,000 psi	1/4"	1/16"	100-11XF4	100-12XF4	100-13XF4	100-14XF4	NA	100-12XF4R
150,000 psi	3/8"	1/16"	150-11XF6	150-12XF6	150-13XF6	150-14XF6	NA	150-12XF6R





Catalog Numbering System

PRESSURE

30

TYPE

CONNECTION HF9

CONNECTION

(IF DIFFERENT FROM FIRST CONNECTION) OPTIONS/ACCESSORIES

Pressure Series

10 = 10,000 psi15 = 15,000 psi20 = 20,000 psi30 = 30,000 psi**40** = 40,000 psi **60** = 60,000 psi

100 = 100,000 psi150 = 150,000 psi

Catalog part numbers for some components (NPT fittings, special alloy parts) have been maintained for historical consideration.

The referred pressure series may not reflect the actual pressure rating. Please refer to applicable catalog page for pressure rating, or consult the factory.

Type of Components

- 2 = Gland, Collar or Sleeve 3 = Anti-Vibration Assembly 7 = Plug
- 11 = 2-Way Straight Valve
- 12 = 2-Way Angle Valve
- 13 = 3-Way Valve with Two Pressure Connections
- 14 = 3-Way Valve with One Pressure Connections
- 15 = 3-Way, 2-Stem Valve
- 16 = Ball Valve (Floating)
- 21 = Coupling or Adapter
- 22 = Elbow
- 23 = Tee
- **24** = Cross 41 = Check Valve
- 51 = Line Filter
- **61** = Safety Head (Straight)
- 63 = Safety Head (Tee Type)
- 71 = 2-Way Ball Valve
- 72 = 3-Way Ball Valve 180° *
- 73 = 3-Way Ball Valve Diverter *
- 74 = 2-Way Ball Valve
- 75 = 3-Way Ball Valve 180° *
- 76 = 3-Way Ball Valve Diverter * 77 = 3-Way Mini Ball Valve 1/4 NPT
- 80 = 2-Way Ball Valve *
- 81 = 3-Way Ball Valve 180° *
- 82 = 3-Way Ball Valve Diverter *
 - * (Trunion)

Connection(s) Size and Type

Female	Male		
AF1	AM1	1/16"	Taper Seal
AF2	AM2	1/8"	Taper Seal
AF4	AM4	1/4"	Taper Seal
AF6	AM6	3/8"	Taper Seal
LF4	LM4	1/4"	Medium Pressure
LF6	LM6	3/8"	Medium Pressure
LF9	LM9		Medium Pressure
LF12	LM12	3/4"	Medium Pressure
LF16	LM16	1"	Medium Pressure
HF2	HM2		High Pressure
HF4	HM4	1/4"	High Pressure
HF6	HM6		High Pressure
HF9	НМ9	9/16"	High Pressure
HF16	HM16	1"	High Pressure
XF4	XM4	1/4"	Ultra High Pressure
XF6	XM6		Ultra High Pressure
NFA	NMA	1/8"	NPT Pipe
NFB	NMB	1/4"	NPT Pipe
NFC	NMC		NPT Pipe
NFD	NMD		NPT Pipe
NFF	NMF	3/4"	NPT Pipe
NFH	NMH	1"	
_	HA9	9/16"	Hose
_	HA12	3/4"	Hose
_	HA16		Hose
_	HA21	15/16"	Hose

Options

- -V = Micro Control Metering Assembly (See page 6.5)
- -HT = High Temperature Stem Extension (Up to 1,000° F) (See page 6.4)
- -SGS = Sour Gas (H₂S) Service
- -N/O = Normally Open
- -N/C = Normally Closed
 - -K = With Antivibration Collars and Glands
- -REG = Regulating Tip
- -TSR8 = Ball Valve Actuator
- -TDA8 = Ball Valve Actuator **Double Acting**
- -W/O = Without Collars and Glands
 - -LT = Low Temperature Stem Extension (to -320°F)
- -MPO-NO = Medium Duty Piston Operator Normally Open
- -MPO-NC = Medium Duty Piston Operator Normally Closed
- -HPO-NO = Heavy Duty Piston Operator Normally Open -HPO-NC = Heavy Duty Piston
- Operator Normally Closed -EHPO-NO = Extra Heavy Piston Operator Normally Open
- -EHPO-NC = Extra Heavy Piston Operator Normally Closed

How to Order Valves and Fittings

Simply indicate catalog number and specify option or special requirement.

Examples:

30-11HF4 = 30,000 psi Straight Valve for $\frac{1}{4}$ " O.D. tubing

60-23HF4 = 60,000 psi Tee for $\frac{1}{4}$ O.D. tubing

15-21AF2 = 15,000 psi Straight Coupling for $\frac{1}{8}$ " O.D. tubing, Taper Seal connections **15-21AF2NMB** = 15,000 psi Adapter with one end $\frac{1}{8}$ " O.D. Female Taper Seal and opposite end Male $\frac{1}{4}$ " NPT Pipe

30-11HF6-HT = 30,000 psi Straight Valve for $^{3}/_{8}$ " O.D. tubing with High Temperature Extension

"HIPCO" 10-12NFB (N/C) = 10,000 psi Angle Valve for $\frac{1}{4}$ " NPT Pipe with "Hipco" Air Operator, Normally Closed "HIPPO" 15-11A4F (N/C) = 10,000 psi Angle Valve for $\frac{1}{4}$ " Taper Seal with "Hippo" Piston Operator, Normally Closed

60-21HF4 (Hastelloy C-276) = 60,000 psi Straight Coupling for 1/4" O.D. tubing, made from Hastelloy C-276 material

Warranty

High Pressure Equipment Company warrants the products which it manufactures to be free from defects in material and workmanship which would impair their intended usefulness. This warranty is for a period of one year after the date of shipment. Warranty is limited to the repair or replacement of any item manufactured by High Pressure Equipment Company. High Pressure Equipment Company shall not be liable for any direct or indirect consequential damage arising from a failure or malfunction of the equipment. This warranty further excludes damage, failure or malfunction which is caused by corrosion or erosion common to the material supplied.

Terms: Net 30 for qualified accounts

FOB: Erie, PA - USA





Specialty Valves

High Pressure Equipment Company produces many valves engineered for specific requirements and operating conditions.

Ball Valves provide shut-off of liquid or gas flow through 20,000 psi. These valves are available

in two way and three way configurations.

Hastelloy Valves are the most common special material valves we produce. We maintain an inventory of Hastelloy C-276 to assure prompt delivery.

High Temperature Valves feature an extension to remove the packing area (stuffing box) from the hot zone of a valve, making them suitable for use at 1,000°F (538°C).

Micro Control Metering Valves are designed to assure the fine and precise stem travel necessary for excellent control of flow. An integral vernier indicator provides exact measurement of stem revolution.

Relief Valves protect a system from over-pressure damage and failure. Relief Valves are offered in pressure ranges: 3,000 psi to 30,000 psi.



Male Bottom Connection Valves are designed for applications where extra rigidity or space restrictions are critical. These valves feature one-piece

stem construction to increase durability and reduce overall height. **Block and Bleed Valves**

These two stem manifold valves are an excellent method of blocking, bleeding and calibrating pressure gauges and transmitters.

Subsea Ball Valves

Designed for extreme pressures and harsh environments, the industry's broadest line of subsea ball valves for 10, 15 and 20,000 psi.

Index

Ball Valves	8
Hastelloy Valves	.12
High Temperature Valves	.12
Metering Valves	.13
Relief Valves	.14
Male Bottom Connection Valves	.15
Block & Bleed Valves	.16
Subsea Ball Valves	18





Ball Valves

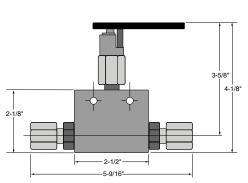
10,000, 15,000 and 20,000 psi service

High Pressure Equipment offers two styles of ball valves (free floating and trunion) to provide effective shut-off of liquid or gas flow.

Two-way ball valves offer complete shut-off with a convenient 1/4 turn. Valve actuators are available for remote control of HiP ball valves.

Virtually all metal components are stainless steel to insure consistent operation under even the most severe applications. Teflon packing provides reliable leak-free service up to 400°F. Other packings, including Polypak and Grafoil are available upon request.

Two-Way Free Floating Ball Valves



Catalan Na T	ha Cina	Commt	Dunantura Dating @DTM	inimum Orifica	_
Catalog No.T	ube Size	Conn*	Pressure Rating @RTM	inimum Orifice	c _v
15-16AF1	¹ / ₁₆ "	AF1	15,000 psi	0.052	0.09
15-16AF2	1/8 "	AF2	15,000 psi	0.094	0.20
10-16AF4	¹ / ₄ "	AF4	10,000 psi	0.125	0.45
10-16AF6	3/8"	AF6	10,000 psi	0.250	2.70
20-16LF4	¹ / ₄ "	LF4	20,000 psi	0.109	0.31
20-16LF6	³ / ₈ "	LF6	20,000 psi	0.203	1.70
20-16LF9	9/ ₁₆ "	LF9	20,000 psi	0.250	2.70
20-16HF2	1/8"	HF2	20,000 psi	0.062	0.12
20-16HF4	¹ / ₄ "	HF4	20,000 psi	0.094	0.20
20-16HF6	3/8"	HF6	20,000 psi	0.125	0.45
20-16HF9	9/ ₁₆ "	HF9	20,000 psi	0.188	1.45
10-16NFA	1/8"	1/8" NPT	10,000 psi	0.250	2.70
10-16NFB	¹ / ₄ "	1/4" NPT	10,000 psi	0.250	2.70
10-16NFC	3/8"	3/8" NPT	10,000 psi	0.250	2.70
10-16NFD	1/2"	1/2" NPT	10,000 psi	0.250	2.70

^{*} Other connections available upon request. Consult factory.



Severe Duty Ball Valves (Trunion Style)

10,000, 15,000 and 20,000 psi service

High Pressure Equipment Company introduces its TRUNION STYLE ball valves for effective shut-off of liquid and gas flow through 20,000 psi @ 400°F maximum. Our offering features a trunion ball design, making this type of valve ideal for severe duty applications. This valve is available in two-way or three-way configurations with orifices of .187", .375" or .500".

The two-way ball valve offers complete shut-off with a convenient $^{1}\!\!/_{\!\!4}$ turn. The standard configuration of the three-way ball valve requires $^{1}\!\!/_{\!\!2}$ turn to change port outlets and provides for complete shut-off. An optional diverter style three-way ball valve requires only a $^{1}\!\!/_{\!\!4}$ turn to change the port outlets. Air operated actuators are available for remote control.

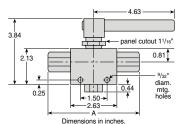
Material of construction is 316 stainless steel, O-rings are Viton, ball seat is PEEK. Alternate materials of construction are available upon request.

- Trunion style closure, ideal for severe duty applications
- Two-way and three-way valve configurations
- Three-way, ¼ turn diverter valve
- .187", .375" or .500" orifices
- Air actuators for remote operation
- Convenient panel mount design (cut 1¹/₁₆" diameter hole)
 .187 and .375 only
- Large selection of tube and pipe fittings available
- Optional wetted parts available
- Optional O-rings available

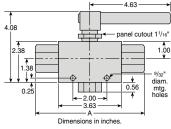


Two-Way Trunion Ball Valves - 90°

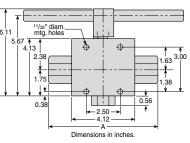
15-71AF1	Orifice	Tube Size	Connection	Pressure Rating	Minimum Orifice	Cv	Α	Catalog No.
1/4"		1/16"	AF1	15,000 psi	.052	0.09	4.19	15-71AF1
.187		1/8"	AF2	15,000 psi	.094	0.20	4.19	15-71AF2
.187 1.48		1/4"	AF4	10,000 psi	.125	0.45	4.69	10-71AF4
187 1.45 4.63 20-71LF6 20,000 psi .187 1.45 4.63 20-71LF6 1.48 1.45 5.13 20-71LF9 1.48 1.45 5.13 20-71LF9 1.48 1.45 5.13 20-71LF9 1.48 1.45 1.4		3/8"	AF6	10,000 psi	.187	1.45	4.69	10-71AF6
.187		7.1	LF4	20,000 psi	.109	0.31	4.63	20-71LF4
1/4"			LF6	20,000 psi	.187	1.45	4.63	20-71LF6
3/6" HF6 20,000 psi .125 0.45 4.63 20-71HF6 9/16" HF9 20,000 psi .187 1.45 4.63 15-71NFA 1/6" 1/6" NPT 15,000 psi .187 1.45 4.63 15-71NFA 1/4" 1/4" NPT 15,000 psi .187 1.45 4.63 15-71NFB 3/6" 3/6" NPT 15,000 psi .187 1.45 4.65 15-71NFC 3/6" AF6 10,000 psi .250 2.70 5.13 10-74AF6 9/16" LF9 15,000 psi .312 4.22 6.25 15-74LF9 3/4" LF12 15,000 psi .375 6.08 6.67 15-74LF12 1/4" 1/4" NPT 15,000 psi .375 6.08 7.45 15-74LF16 1/4" 1/4" NPT 15,000 psi .375 6.08 5.63 15-74NFB 3/6" 3/6" NPT 15,000 psi .375 6.08 5.63 15-74NFD 1/2" 1/2" NPT 15,000 psi .375 6.08 5.63 15-74NFD 3/4" LF12 10,000 psi .375 6.08 5.63 15-74NFD 1/2" 1/2" NPT 15,000 psi .375 6.08 5.63 15-74NFD 1/4" LF16 10,000 psi .500 19.3 6.56 10-80LF12 1" LF16 10,000 psi .500 19.3 7.44 10-80LF16 3/4" 3/4" NPT 10,000 psi .500 19.3 6.44 10-80NFF	.187	9/16"	LF9	20,000 psi	.187	1.45	5.13	20-71LF9
9/1e" HF9 20,000 psi .187 1.45 4.87 20-71HF9 1/e" 1/e" NPT 15,000 psi .187 1.45 4.63 15-71NFA 1/4" 1/4" NPT 15,000 psi .187 1.45 4.63 15-71NFD 3/e" 3/e" NPT 15,000 psi .187 1.45 4.63 15-71NFC 3/e" AF6 10,000 psi .250 2.70 5.13 10-74AF6 9/1e" LF9 15,000 psi .312 4.22 6.25 15-74LF9 3/4" LF12 15,000 psi .375 6.08 6.67 15-74LF12 1/a" 1/a" NPT 15,000 psi .375 6.08 7.45 15-74LF16 1/a" 1/a" NPT 15,000 psi .375 6.08 5.63 15-74NFB 3/a" 3/e" NPT 15,000 psi .375 6.08 5.63 15-74NFB 3/a" 1/a" NPT 15,000 psi .375 6.08 5.63 15-74NFD			HF4	20,000 psi	.094	0.20	4.63	20-71HF4
1/8" 1/8" NPT 15,000 psi .187 1.45 4.63 15-71NFA 1/4" 1/4" NPT 15,000 psi .187 1.45 4.63 15-71NFB 3/6" 3/8" NPT 15,000 psi .187 1.45 4.65 15-71NFC 3/8" AF6 10,000 psi .250 2.70 5.13 10-74AF6 9/16" LF9 15,000 psi .312 4.22 6.25 15-74LF9 3/4" LF12 15,000 psi .375 6.08 6.67 15-74LF12 18,000 psi .375 6.08 7.45 15-74LF16 1/4" 1/4" NPT 15,000 psi .250 2.70 5.63 15-74NFB 3/8" 3/8" NPT 15,000 psi .375 6.08 5.63 15-74NFC 1/2" 1/2" NPT 15,000 psi .375 6.08 5.63 15-74NFC 1/2" 1/2" NPT 15,000 psi .375 6.08 5.63 15-74NFD 18		3/8"	HF6	20,000 psi	.125	0.45	4.63	20-71HF6
1/4" 1/4" NPT 15,000 psi .187 1.45 4.63 15-71NFB 3/6" 3/6" NPT 15,000 psi .187 1.45 4.65 15-71NFC 3/6"		7.15	HF9	20,000 psi	.187	1.45	4.87	20-71HF9
3/6" 3/6" NPT 15,000 psi .187 1.45 4.65 15-71NFC		1/8"	1/8" NPT	15,000 psi	.187	1.45	4.63	15-71NFA
.375 AF6			1/4" NPT	15,000 psi	.187	1.45	4.63	15-71NFB
.375		3/8"	3/8" NPT	15,000 psi	.187	1.45	4.65	15-71NFC
.375		3/8"	AF6	10,000 psi	.250	2.70	5.13	10-74AF6
.375		9/16"	LF9	15,000 psi	.312	4.22	6.25	15-74LF9
1/4" 1/4" NPT 15,000 psi .250 2.70 5.63 15-74NFB 3/6" 3/6" NPT 15,000 psi .375 6.08 5.63 15-74NFC 1/2" 1/2" NPT 15,000 psi .375 6.08 5.63 15-74NFD 1/2" NPT 15,000 psi .375 6.08 5.63 15-74NFD 1/2" NPT 10,000 psi .500 19.3 6.56 10-80LF12 1"		3/4"	LF12	15,000 psi	.375	6.08	6.67	15-74LF12
3/6" 3/8" NPT 15,000 psi .375 6.08 5.63 15-74NFC 1/2" 1/2" NPT 15,000 psi .375 6.08 5.63 15-74NFD 3/4" LF12 10,000 psi .500 19.3 6.56 10-80LF12 1" LF16 10,000 psi .500 19.3 7.44 10-80LF16 3/4" 3/4" NPT 10,000 psi .500 19.3 6.44 10-80NFF	.375	1"	LF16	15,000 psi	.375	6.08	7.45	15-74LF16
1/2" 1/2" NPT 15,000 psi .375 6.08 5.63 15-74NFD .500 3/4" LF12 10,000 psi .500 19.3 6.56 10-80LF12 1" LF16 10,000 psi .500 19.3 7.44 10-80LF16 3/4" 3/4" NPT 10,000 psi .500 19.3 6.44 10-80NFF		1/4"	1/4" NPT	15,000 psi	.250	2.70	5.63	15-74NFB
.500 19.3 6.56 10-80LF12 10,000 psi .500 19.3 6.56 10-80LF12 1" LF16 10,000 psi .500 19.3 7.44 10-80LF16 3/4" 3/4" NPT 10,000 psi .500 19.3 6.44 10-80NFF		3/8"	3/8" NPT	15,000 psi	.375	6.08	5.63	15-74NFC
.500 1" LF16 10,000 psi .500 19.3 7.44 10-80LF16 3/4" NPT 10,000 psi .500 19.3 6.44 10-80NFF		1/2"	1/2" NPT	15,000 psi	.375	6.08	5.63	15-74NFD
.500 1" LF16 10,000 psi .500 19.3 7.44 10-80LF16 3/4" NPT 10,000 psi .500 19.3 6.44 10-80NFF		3/."	I E12	10 000 pei	500	10.3	6.56	10-90I E12
.500 3/4" NPT 10,000 psi .500 19.3 6.44 10-80NFF								
7,700 10 20 20 20 20 20 20 20 20 20 20 20 20 20	.500							
1 1" 1" NPT 10.000 psi 500 19.3 7.44 10-80NFH		1"	1" NPT	10,000 psi	.500	19.3	7.44	10-80NFH



.187 Orifice



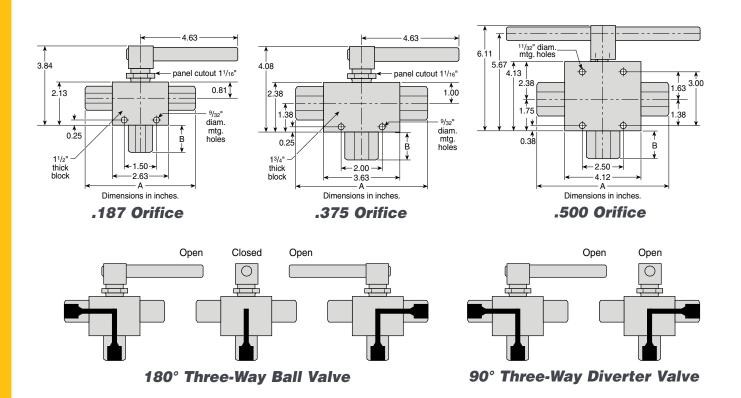
.375 Orifice



.500 Orifice



Three-Way Trunion Ball Valves



Orifice	Tube Size	Connection	Pressure Rating	Minimum Orifice	Cv	Α	В	3-Way 90° Catalog No.	3-Way 180° Catalog No.
	1/16"	AF1	15,000 psi	.052	0.04	4.19	0.55	15-73AF1	15-72AF1
	1/8"	AF2	15,000 psi	.094	0.10	4.19	0.55	15-73AF2	15-72AF2
	1/4"	AF4	10,000 psi	.125	0.22	4.69	0.83	10-73AF4	10-72AF4
Г	3/8"	AF6	10,000 psi	.187	0.71	4.69	1.01	10-73AF6	10-72AF6
	1/4"	LF4	20,000 psi	.109	0.15	4.63	1.00	20-73LF4	20-72LF4
Г	3/8"	LF6	20,000 psi	.187	0.71	4.63	1.00	20-73LF6	20-72LF6
.187	⁹ / ₁₆ "	LF9	20,000 psi	.187	0.71	5.13	1.25	20-73LF9	20-72LF9
Г	1/4"	HF4	20,000 psi	.094	0.10	4.63	0.81	20-73HF4	20-72HF4
	3/8"	HF6	20,000 psi	.125	0.22	4.63	0.94	20-73HF6	20-72HF6
Г	9/16"	HF9	20,000 psi	.187	0.71	4.87	1.19	20-73HF9	20-72HF9
	1/8"	1/8" NPT	15,000 psi	.187	0.71	4.63	0.50	15-73NFA	15-72NFA
	1/4"	1/4" NPT	15,000 psi	.187	0.71	4.63	1.06	15-73NFB	15-72NFB
	3/8"	3/8" NPT	15,000 psi	.187	0.71	4.65	1.06	15-73NFC	15-72NFC
	0		T						
L	3/8"	AF6	10,000 psi	.250	1.07	5.13	0.75	10-76AF6	10-75AF6
	9/16"	LF9	15,000 psi	.312	1.67	6.25	1.06	15-76LF9	15-75LF9
L	3/4"	LF12	15,000 psi	.375	2.40	6.67	1.18	15-76LF12	15-75LF12
.375	1"	LF16	15,000 psi	.375	2.40	7.45	1.99	15-76LF16	15-75LF16
L	1/4"	1/4" NPT	15,000 psi	.250	1.07	5.63	1.06	15-76NFB	15-75NFB
	3/8"	3/8" NPT	15,000 psi	.375	2.40	5.63	1.06	15-76NFC	15-75NFC
	1/2"	1/2" NPT	15,000 psi	.375	2.40	5.63	1.06	15-76NFD	15-75NFD
	2/	1510	10.000	500	7.46	0.50	4.00	10 001 515	40.041.545
L	3/4"	LF12	10,000 psi	.500	7.43	6.56	1.30	10-82LF12	10-81LF12
.500	1"	LF16	10,000 psi	.500	7.43	7.44	1.74	10-82LF16	10-81LF16
	3/4"	3/4" NPT	10,000 psi	.500	7.43	6.44	1.30	10-82NFF	10-81NFF
	1"	1" NPT	10.000 psi	.500	7.43	7.44	1.74	10-82NFH	10-81NFH



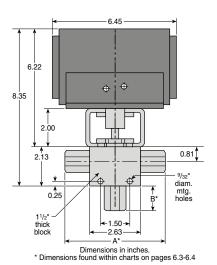
Ball Valve Actuators

High Pressure Equipment Company offers air operated actuators to accommodate remote operation. **NOTE: These air operators are only for use with two-way and three-way diverter style valves.**

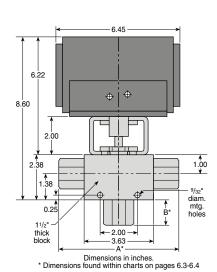
To order: simply specify the appropriate ball valve catalog number and add the suffix "-TSR8" for air to open/spring to close, or "-TDA8" for air to open and close (double acting) or TSR20 for 0.500 orifice. For trunion only.

Use TDA4 and TSR4 for floating ball style valves.

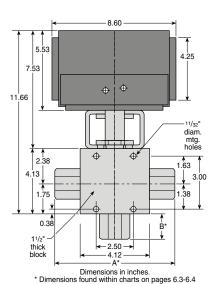




.187 Orifice



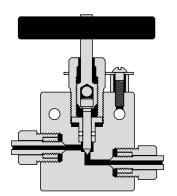
.375 Orifice



.500 Orifice



Hastelloy Valves



A large number of the valves and fittings shown within this catalog are frequently furnished in special materials to meet the requirements of specific applications. One of the most commonly requested "special" materials is Hastelloy C-276. While very few components are maintained in stock in special materials, a supply of Hastelloy C-276 is normally available.

The following should be observed when requesting items in Hastelloy C-276 or other special materials:

Tubing collars and glands for High Pressure coned-and-threaded connections are "non-wetted" parts which do not normally come into contact with the fluid or gas. Thus these items are supplied in 316 stainless steel unless otherwise specified.

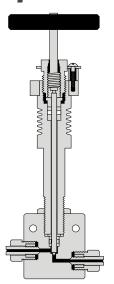
The inner sleeve connection of the Taper Seal is a "wetted" part and must be of the same material as the valve or fitting body. The Taper Seal gland is a "non-wetted" part and is supplied in 316 stainless steel unless otherwise requested.

Physical size of Hastelloy C-276 or other special material items may vary from the dimensions of standard items shown in this catalog, depending on availability of materials. (Parts normally supplied in hex shaped material are frequently supplied in round shaped material with wrench flats when manufacturing from special materials).

Packing material in all special material valves is Teflon unless otherwise specified.

Other materials. In addition to Hastelloy C-276, valves and fittings can be furnished in Monel, Inconel, titanium and various other special materials. Consult factory for price and delivery.

High Temperature Valves



The High Temperature Extension provides a means to move the packing area (stuffing box) away from the hot zone of a valve. Fins are provided around the packing area to dissipate heat and, with proper cooling of the extension, these valves can be used at 1,000°F (538°C).

Size range. High temperature extensions are available for $^{1}/_{4}$ " O.D., $^{3}/_{8}$ " O.D., and $^{9}/_{16}$ " O.D. tubing size valves in the 30,000 psi series and for all Medium Pressure series valves.

Materials and features. Standard packing is Grafoil. Teflon packing is also available. Nonrotating tip stems prevent galling at the seats and minimize torque requirements for positive shut off.

When ordering, simply add the suffix "-HT" to the standard valve catalog number (example: 30-11HF4-HT).

Note: These valves may also be used in cryogenic applications. Teflon packing supplied.



Micro Control Metering Valves

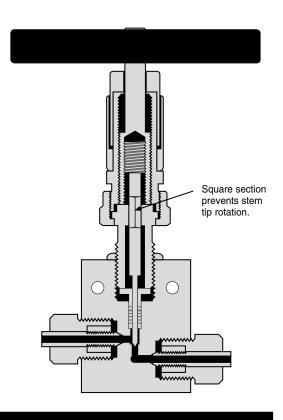
The Micro Control Metering Valve assembly is available for all of the valves in the 60,000 psi series. This unique stem design operates on the principle of a right-hand threaded component operating in an opposite direction of motion to a left-hand threaded component.

As the pitch sizes of these threads are different from each other, a very fine and precise stem travel is made possible. This provides exceptional control that is not possible with ordinary fine pitched stem designs.

Each complete revolution of the stem provides 0.005" stem travel. The vernier indicator allows readings in increments of one-tenth of a revolution (0.0005" stem travel).

The non-rotating lower section stem is ground to a 9 degree included angle to insure maximum control. While this valve may be turned to the fully off (closed) position, it is always preferable to provide a separate on-off valve in the system to protect the precise control of the metering valve.

When ordering, simply specify the valve catalog number from the 60,000 psi series and add the suffix "-V" (example: 60-11HF4-V.)



Metering Tip Valves

When the precision control offered by the above "Micro Control" metering valve is not required, a multi-piece, rolled fine pitched stem assembly can be provided. The non-rotating lower section stem is ground to a 9 degree included angle and provides a .050" stem travel per complete revolution of the handle. While this valve may be turned to the fully off (closed) position, it is always preferable to provide a separate on-off valve in the system to protect the precise control of the metering valve.

When ordering, simply specify valve catalog number from the 60,000 psi series and add the suffix "-MTS" (example: 60-11HF4-MTS).

For pricing consult factory.







Relief Valves (Factory Set)

Relief valves are offered in pressure ranges: 1,500 through 60,000 psi. Standard materials include 316 stainless steel bodies and removable seat glands with 17-4PH stainless steel removable seats and pistons. Standard

O-ring material on the piston is Viton Valves may be used up to 350° F.

Inlet connections are for $^9/_{16}$ " O.D. tubing (HF9) with adapters for other sizes available. Outlet connections are $^1/_2$ " NPT.

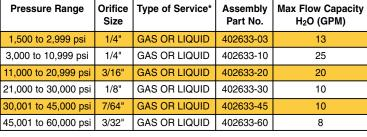
These valves are not recommended for use below 1,500 psi, and are not

readily adjustable in the field without proper test equipment. Pressure settings are made at the factory and valves are tagged accordingly.

To order, simply specify catalog number and set pressure. See table below.

Pressure Range	Orifice Size	Type of Service*	Assembly Part No.	Max Flow Capacity H ₂ O (GPM)
1,500 to 2,999 psi	1/4"	GAS OR LIQUID	402633-03	13
3,000 to 10,999 psi	1/4"	GAS OR LIQUID	402633-10	25
11,000 to 20,999 psi	3/16"	GAS OR LIQUID	402633-20	20
21,000 to 30,000 psi	1/8"	GAS OR LIQUID	402633-30	10
30,001 to 45,000 psi	7/64"	GAS OR LIQUID	402633-45	10
45,001 to 60,000 psi	3/32"	GAS OR LIQUID	402633-60	8

^{*}Valves not bubble tight on gas service.



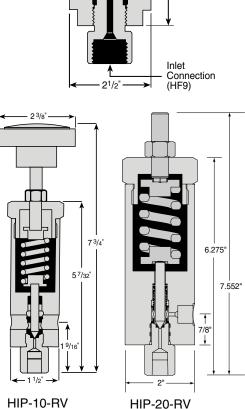
Relief Valves (Field Adjustable)

Relief valves are offered in pressure ranges: 1,000 through 20,000 psi. Standard materials include 316 stainless steel bodies and seat glands. Standard O-ring material is EPDM, with teflon packing and nylon seats. Inlet connections 1/4" NPT-HIP-10RV; HF4-HIP-20RV. Outlet connections are 1/4" NPT.

These valves are not recommended for use below 1,000 psi, and are readily adjustable in the field.

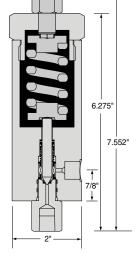
To order, simply specify catalog number. Example: HIP-10RV

		_		
Pressure Range	Orifice Size	Type of Service	Part number	Cv
1,000 to 10,000 psi	0.070	GAS OR LIQUID	HIP-10RV	.12
10,001 - 20,000 psi	0.070	GAS OR LIQUID	HIP-20RV	.12



HIP-10-RV

Orifice



13"

Outlet Connection (1/2" NPT)



Male Bottom Connection Valves

Connections. This series of valves is offered in a few select variations which are most frequently required. They have been developed for applications where rigidity is a major concern (such as gas bottles) and where space is restricted.

Pipe connections as well as High Pressure (coned and threaded) connections are available as listed in tables below. Additionally, these valves can be supplied with rupture disc assemblies (safety heads) installed directly into the valve body as shown (see page 3.7 for listing of rupture discs).

Stems. The Male Bottom Connection Valves are supplied with a one-piece (solid construction) stem to maximize sensitivity of "feel" and to reduce overall height. The non-rotating tip stem design as featured on other valves may be supplied as an option at no additional charge.

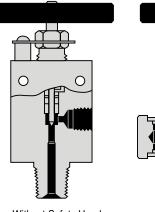
Materials include high tensile Type 316 stainless steel valve bodies and hardened 17-4PH stainless steel stems.

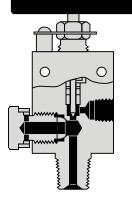
Packing is Teflon (450°F) standard with optional Viton (350°F), BUNA-N (200°F) and Grafoil (650°F) available at no additional cost.

Air operators for remote control operation are available for all valves. (Select required valve and add "HIPCO").

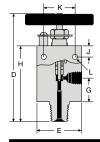
Rupture discs must be ordered separately (see section 3.7).

Special valves with connections other than those listed can be manufactured on special order when quantity permits. Consult factory with specifications.



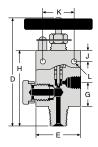


Without Safety Head With Safety Head



Male Bottom Connection Valves (without Safety Head)

	sembly umber	Male Bottom	Female Side	psi	Orifice	D	E	G	Н	J	К	L	Thickness
2-7	7928A	1/4" NPT	1/4" NPT	10,000	3/32	5 ¹ / ₁₆ "	2"	115/16"	33/8"	1/2"	13/8"	⁷ / ₃₂	1"
2-8	8144A	1/4" NPT	HF4	10,000	3/32	5 ¹ / ₁₆ "	2"	115/16"	33/8"	1/2"	13/8"	⁷ / ₃₂	1"
2-7	7602A	1/2 " NPT	1/4" NPT	10,000	3/32	5 ¹ / ₁₆ "	2"	115/16"	33/8"	1/2"	13/8"	⁷ / ₃₂	1"
2-7	7569-A	1/2 " NPT	HF4	10,000	3/32	5 ¹ / ₁₆ "	2"	115/16"	33/8"	1/2"	13/8"	7/32	1"



Male Bottom Connection Valves (with Safety Head)

Assembly Number	Male Bottom	Female Side	psi	Orifice	D	E	G	н	J	к	L	Thickness
2-7927A	1/4" NPT	1/4" NPT	10,000	3/32	51/16"	2"	115/16"	33/8"	1/2"	13/8"	⁷ / ₃₂	1"
2-8039A	1/4" NPT	HF4	10,000	3/32	5 ¹ / ₁₆ "	2"	115/16"	33/8"	1/2"	13/8"	⁷ / ₃₂	1"
2-7604A	1/2" NPT	1/4" NPT	10,000	³ / ₃₂	5 ¹ / ₄ "	2"	21/8"	39/16"	1/2"	13/8"	⁷ / ₃₂	1"
2-7603A	1/2 " NPT	HF4	10,000	3/32	51/4"	2"	21/8"	39/16"	1/2"	13/8"	7/32	1"

^{*} Rupture discs must be ordered separately (see section 3.7).



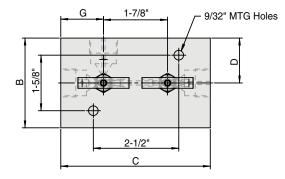


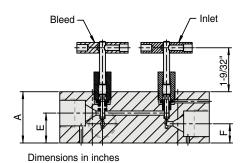
Block and Bleed Needle Valves

High Pressure Equipment offers Block and Bleed needle valves designed for calibration operations. Block and Bleed needle valves provide controlled flow to high-pressure hydraulic and pneumatic systems through both shut-off regulation and diversion. These needle valves deliver safe, reliable operation to 20,000 psi.* Teflon packing provides dependable leak-free service up to 400°F (204°C).

- \bullet Tube sizes: $^1\!/_4$ ", $^3\!/_8$ ", $^9\!/_{16}$ " medium pressure and $^1\!/_4$ " FNPT, $^3\!/_8$ " FNPT, $^1\!/_2$ " FNPT
- Non-rotating stem design
- Type 300 stainless steel tee handles
- Teflon packing to 400°F (204°C)
- Optional wetted parts available
- Optional O-rings available







* NPT connection: rated 15,000 psi

Catalog Number	Connector	A	В	С	D	E	F	G
15-SBB-NFB	1/4" NPT	11/2"	2 ⁵ / ₈ "	37/8"	15/16"	⁷ / ₈ "	9/16"	1"
15-SBB-NFC	3/8" NPT	13/4"	3"	43/8"	11/2"	1¹/8"	13/16"	11/4"
15-SBB-NFD	1/2" NPT	13/4"	3"	43/8"	11/2"	1¹/8"	13/16"	11/4"
20-SBB-LF4	LF4	11/2"	25/8"	31/2"	15/16"	⁷ / ₈ "	9/16"	13/16"
20-SBB-LF6	LF6	11/2"	2 ⁵ / ₈ "	33/4"	15/16"	⁷ / ₈ "	9/16"	15/16"
20-SBB-LF9	LF9	11/2"	2 ⁵ / ₈ "	43/8"	1 ⁵ / ₁₆ "	⁷ / ₈ "	9/16"	11/4"

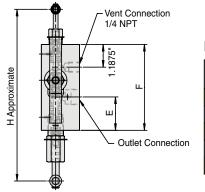


Double Block and Bleed Needle Valves

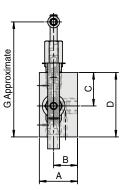
High Pressure Equipment Company introduces its Double Block and Bleed needle valves that deliver safe, reliable operation to 20,000 psi. Our valves feature coned and threaded connections for $^1\!/_{\!_4}^{\rm H}$ to 1" medium pressure tubing, making them ideal for pressure monitoring and testing, chemical injection and drain line isolation applications. This valve is manufactured from cold worked stainless steel and 17-4-H1075 with 300 stainless steel tee handles and a non-rotating stem design. Teflon packing provides reliable leak-free service from 0°F (-17.8°C) to 400°F (204°C).

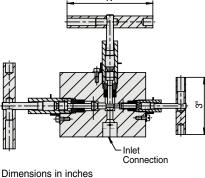
- Rated for service to 20,000 psi
- \bullet DBB series: $^1\!/_{\!_4}{}^{\!_4}$ to 1" medium pressure, coned and threaded connections
- Non-rotating stem design
- Type 300 stainless steel tee handles
- Manufactured from cold worked stainless steel and 17-4-H1075
- 1/4" FNPT vent
- Teflon packing from 0°F (-17.8°C) to 400°F (204°C)
- Optional wetted parts available
- Optional PolyPak available





Catalog Number	Inlet Connector	Outlet Connector	А	В	С	D	E	F	G	Н	к
20-DBB-LF4	LF4	LF4	2"	11/4"	13/16"	23/4"	1 3/16"	31/2"	4 ⁵ / ₈ "	73/16"	3"
20-DBB-LF6	LF6	LF6	2"	11/4"	1 ³ / ₁₆ "	23/4"	1 ³ / ₁₆ "	31/2"	45/8"	73/16"	3"
20-DBB-LF9	LF9	LF9	2"	11/4"	13/4"	33/8"	13/4"	41/2"	6 ¹ / ₁₆ "	9"	41/2"
20-DBB-LF12	LF12	LF12	21/2"	13/4"	21/4"	41/4"	21/4"	5"	6 ⁷ / ₈ "	91/2"	83/4"
20-DBB-LF16	LF16	LF16	31/2"	21/2"	213/16"	5 ¹ / ₄ "	213/16"	6"	8 ⁷ / ₁₆ "	11"	10 ¹ / ₄ "









Subsea Ball Valves

In today's offshore oil and gas industry, wells have become deeper than ever, causing a growing demand for subsea ball valves that can withstand extreme pressures and harshest environments. As a leader in developing ways to provide effective shut off under increasing temperature and pressure requirements at greater depths, High Pressure Equipment offers subsea ball valves that provide safe and reliable operation at very high external pressures.

High Pressure Equipment's Subsea Ball Valves feature their reliable trunion style ball design and incorporate the required design modifications for ideal performance in critical subsea systems. HiP offers the industry's widest range of subsea valve sizes, these valves are available in 2 or 3 way configurations with 180° operation or 90° diverter styles in .187", .375" and .500" orifices and 10, 15 and 20,000 psi pressure ranges.

Subsea Valve Features

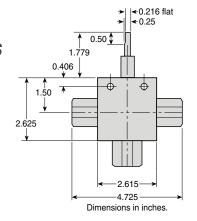
- Trunion style ball design
- 316 cold-worked SS construction
- Two and three-way valve configurations
- 90° diverter or 180° styles
- .187", .375" and .500" orifices
- PEEK ball seats, which offers excellent resistance to chemicals, heat and wear/abrasion
- Optional O-rings available
- Optional wetted materials
- Available to NACE MR-01-75

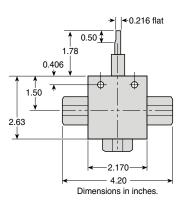




Subsea Ball Valves

.187 Orifice Subsea Ball Valves





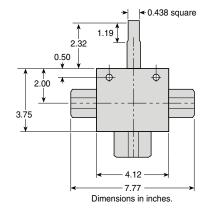
3-Way Ball Valve

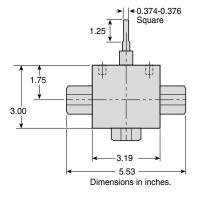
2-Way Ball Valve

Orifice	Tube Size	Connection	Pressure Rating	Minimum Orifice	Cv	Catalog No.
3-Way 180°	3/8"	HF6	20,000 psi	0.125	0.22	20-72HF6-SUB
	1/4"	HF4	20,000 psi	0.094	0.10	20-72HF4-SUB
	9/16"	LF9	20,000 psi	0.187	0.71	20-72HF9-SUB
	3/8"	LF6	20,000 psi	0.187	0.71	20-72LF6-SUB
	1/4"	LF4	20,000 psi	0.109	0.15	20-72LF4-SUB
	3/8"	3/8" NPT	15,000 psi	0.187	0.71	15-72NFC-SUB
	1/4"	1/4" NPT	15,000 psi	0.187	0.71	15-72NFB-SUB
	3/8"	HF6	20,000 psi	0.125	0.22	20-73HF6-SUB
	1/4"	HF4	20,000 psi	0.094	0.10	20-73HF4-SUB
3-Way	9/16"	LF9	20,000 psi	0.187	0.71	20-73LF9-SUB
90° Diverter	3/8"	LF6	20,000 psi	0.187	0.71	20-73LF6-SUB
	1/4"	LF4	20,000 psi	0.109	0.15	20-73LF4-SUB
	³ / ₈ "	3/8" NPT	15,000 psi	0.187	0.71	15-73NFC-SUB
	1/4"	1/4" NPT	15,000 psi	0.187	0.71	15-73NFB-SUB
2-Way	⁹ / ₁₆ "	HF9	20,000 psi	0.187	1.45	20-71HF9-SUB
	3/8"	HF6	20,000 psi	0.125	0.45	20-71HF6-SUB
	1/4"	HF4	20,000 psi	0.094	0.20	20-71HF4-SUB
	9/16"	LF9	20,000 psi	0.187	1.45	20-71LF9-SUB
	3/8"	LF6	20,000 psi	0.187	1.45	20-71LF6-SUB
	1/4"	LF4	20,000 psi	0.109	0.31	20-71LF4-SUB
	1/2"	1/2" NPT	15,000 psi	0.187	1.45	15-71NFD-SUB
	3/8"	3/8" NPT	15,000 psi	0.187	1.45	15-71NFC-SUB
	1/4"	1/4" NPT	15,000 psi	0.187	1.45	15-71NFB-SUB
	1/8"	1/8" NPT	15,000 psi	0.187	1.45	15-71NFA-SUB



.375 Orifice Subsea Ball Valves



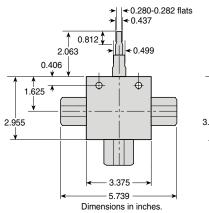


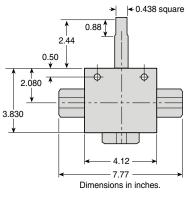
3-Way Ball Valve

2-Way Ball Valve

Orifice	Tube Size	ConnectionP	ressure Rating	Minimum Orifice	Cv	Catalog No.
3-Way 180°	3/4"	LF12	15,000 psi	0.375	2.40	15-75LF12-SUB
	9/16"	LF9	15,000 psi	0.312	1.67	15-75LF9-SUB
	3/8"	LF6	15,000 psi	0.203	0.81	15-75LF6-SUB
	1/2"	1/2" NPT	15,000 psi	0.375	2.40	15-75NFD-SUB
	3/8"	3/8" NPT	15,000 psi	0.375	2.40	15-75NFC-SUB
	1/4"	1/4" NPT	15,000 psi	0.250	1.07	15-75NFB-SUB
3-Way 90° Diverter	3/4"	LF12	15,000 psi	0.375	2.40	15-76LF12-SUB
	9/16"	LF9	15,000 psi	0.312	1.67	15-76LF9-SUB
	3/8"	LF6	15,000 psi	0.203	0.81	15-76LF6-SUB
	1/2"	1/2" NPT	15,000 psi	0.375	2.40	15-76NFD-SUB
	3/8"	3/8" NPT	15,000 psi	0.375	2.40	15-76NFC-SUB
	1/4"	1/4" NPT	15,000 psi	0.250	1.07	15-76NFB-SUB
2-Way	3/4"	LF12	15,000 psi	0.375	6.08	15-74LF12-SUB
	9/16"	LF9	15,000 psi	0.312	4.22	15-74LF9-SUB
	3/8"	LF6	15,000 psi	0.203	2.20	15-74LF6-SUB
	1/2"	1/2" NPT	15,000 psi	0.375	6.08	15-74NFD-SUB
	3/8"	³/₅" NPT	15,000 psi	0.375	6.08	15-74NFC-SUB
	1/4"	1/4" NPT	15,000 psi	0.250	2.70	15-74NFB-SUB

.500 Orifice Subsea Ball Valves

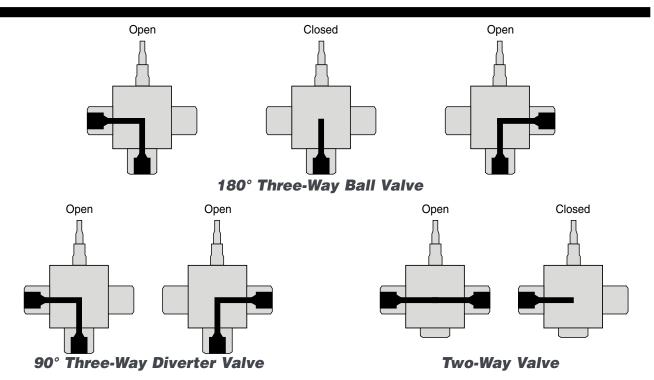




3-Way Ball Valve

2-Way Ball Valve

Orifice	Tube Size	Connection	Pressure Rating	Minimum Orifice	Cv	Catalog No.
3-Way 180°	1"	1" NPT	10,000 psi	.500	4.40	10-81NFH-SUB
	3/4"	3/4" NPT	10,000 psi	.500	4.40	10-81NFF-SUB
	1"	LF16	10,000 psi	.500	4.40	10-81LF16-SUB
	3/4"	LF12	10,000 psi	.500	4.40	10-81LF12-SUB
3-Way 90° Diverter	1"	1" NPT	10,000 psi	.500	4.40	10-82NFH-SUB
	3/4"	3/4" NPT	10,000 psi	.500	4.40	10-82NFF-SUB
	1"	LF16	10,000 psi	.500	4.40	10-82LF16-SUB
	3/4"	LF12	10,000 psi	.500	4.40	10-82LF12-SUB
2-Way -	1"	1" NPT	10,000 psi	.500	10.2	10-80NFH-SUB
	3/4"	3/4" NPT	10,000 psi	.500	10.2	10-80NFF-SUB
	1"	LF16	10,000 psi	.500	10.2	10-80LF16-SUB
	3/4"	LF12	10,000 psi	.500	10.2	10-80LF12-SUB





PETROMETALIC



Siège social

32 rue de l'Ermitage 78000 VERSAILLES Tel: +33 1 39 23 96 70 Fax: +33 1 39 23 96 71



Petrometalic Cambrai

Rue des Ecluses de Selles BP 287 59400 Cambrai Cedex Tél: +33 3 27 72 06 60 Fax: +33 3 27 72 06 61

www.petrometalic.com

negoceversailles@petrometalic.com negocecambrai@petrometalic.com